ılıılı cısco

Cisco Prime Collaboration Manager 1.2

Product Overview

Cisco Prime[™] Collaboration Manager is a comprehensive video service assurance and management system with a set of powerful monitoring, troubleshooting, and reporting capabilities that help ensure end users receive a consistent, high-quality video collaboration experience. Providing superior levels of video quality and availability to users can be an extremely challenging task for service and network operators. Collaboration Manager aids operators in delivering a first-rate end-user experience by:

- Visualizing and monitoring video collaboration sessions in real time, helping provide timely support to end users when issues arise
- Significantly reducing operational costs by dramatically speeding the time required to pinpoint issues that
 affect service
- Providing detailed video flow path analysis to rapidly isolate areas of service degradation in the session path, including an increased level of visibility if accessing Cisco[®] medianet-enabled networks
- Helping to enable effective management of key assets through simplified diagnostic and utilization reports and at-a-glance executive summaries

About Cisco Prime

Cisco Prime Collaboration Manager is a product in the Cisco Prime network management portfolio.

The Cisco Prime portfolio of enterprise and service provider management offerings supports integrated lifecycle management of Cisco architectures and technologies based on a service-centered framework. Built on an intuitive workflow-oriented user experience, Cisco Prime products help increase IT productivity and reduce operational costs through innovative management solutions for network services, infrastructure, and endpoints.

Simplified Video Collaboration Management with End-to-End Visualization

Improve Operational Efficiencies with Rapid Problem Resolution

Video collaboration service operators need to manage large service deployments and monitor many concurrent sessions. Cisco Prime Collaboration Manager provides operators with the ability to visualize the service status and topology of all sessions currently in progress. Operators can quickly pinpoint critical sessions as well as locate and address sessions with problems (Figure 1). This built-in visibility helps operators optimize video delivery and reduce operational costs across the organization.

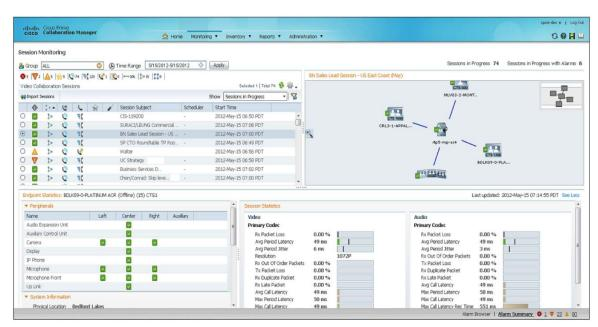


Figure 1. Session Monitoring Dashboard

End-to-End Visibility and Fault Isolation for Improved Troubleshooting

Video collaboration service operators need to quickly isolate the source of any service degradation in the network for all point-to-point and multipoint video sessions in an enterprise. Cisco Prime Collaboration Manager provides a detailed analysis of the end-to-end media path, including specifics about endpoint, service infrastructure, and network-related issues. Its ability to provide detailed visibility into the media path and critical fault and performance statistics facilitates faster isolation and resolution of video problems (Figure 2).

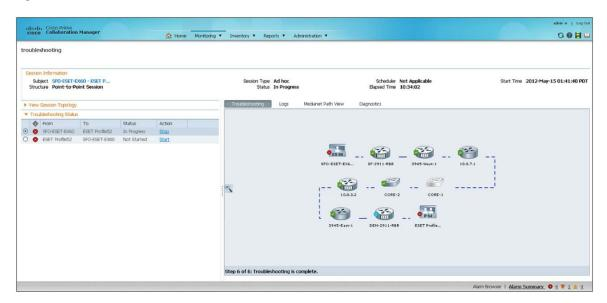


Figure 2. Media Path Visualization

Integrated Troubleshooting with Cisco Medianet

In conjunction with Cisco medianet Cisco Prime Collaboration Manager delivers richer end-to-end information that helps operators more easily identify and isolate video issues. Collaboration Manager uses Cisco medianet to provide enhanced path computation, statistics collection, and synthetic traffic generation.

When network devices are medianet-enabled, Collaboration Manager provides:

- Deeper, flow-related information along the video path using Mediatrace (Figure 3)
- · Snapshot views of all traffic at network hot spots using Performance Monitor
- The ability to initiate synthetic video traffic from network devices using the IP service-level agreement (IP SLA) video operations to assess video performance on a network

For more information about general medianet features, visit the <u>Cisco Enterprise Medianet Homepage</u>. For more information about specific medianet features utilized by Collaboration Manager, visit the <u>Mediatrace</u> and <u>IP SLA</u> <u>Video Operations</u> feature pages.

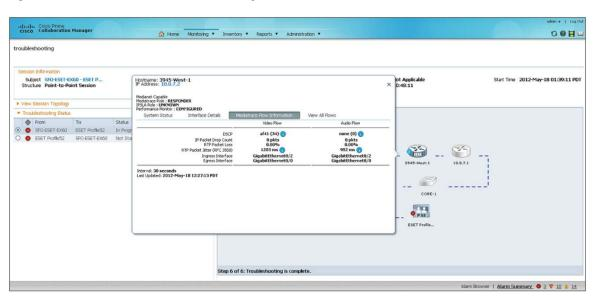


Figure 3. Network Flow-Based Information Using Mediatrace

Simplified Reports and Executive Summaries

Cisco Prime Collaboration Manager 1.2 provides simple predefined reports as well as at-a-glance executive summaries (Figure 4) that help enable service administrators quickly and easily to view utilization and problem trends as well as critical outages in their video collaboration deployments. In 1.2, these reports can be scheduled, produced in either comma-separated value (CSV) or PDF format, and emailed automatically to administrators. These reports help business decision makers allocate video collaboration resources successfully at ideal locations and increase return on investment (ROI). In addition, being able to instantly view service degradation and problem trends, service operators can help ensure higher system uptime and greater end-user experience.

Figure 4. Collaboration Manager Landing Page Displaying Executive Summaries

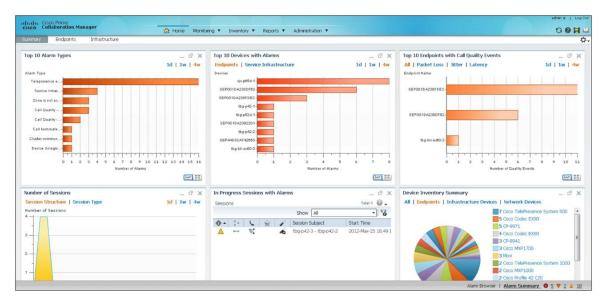


Table 1 lists features, functions, and benefits of Cisco Prime Collaboration Manager.

 Table 1.
 Features, Functions, and Benefits

Feature	Function	Benefit
End-to-end service monitoring	 Real-time visualization of in-progress video collaboration sessions Critical fault and performance metrics for sessions at endpoint and network level Extensive alarming with customizable thresholds and severity levels at the global and device level Configurable notification of service-affecting outages 	 Significantly reduces operational costs by speeding time required to pinpoint service- affecting issues Helps in providing proactive and timely support to end users when problems arise Allows for granular management of specific alarm detection and notification
Real-time service troubleshooting and diagnostics	 End-to-end detailed video flow path visualization and identification of hot spots Deeper visibility into flow-related statistics and additional network traffic across Cisco medianet-enabled networks 	 Dramatically speeds time to detect and resolve problems by pinpointing service degradation along the session path Simplifies troubleshooting, reducing time to identify root causes that affect video end-user experience
Service readiness assessment with Cisco medianet	 Initiate synthetic video traffic generation between endpoints using Cisco medianet-enabled routers and switches End-to-end video flow path analyses, including isolation of any service degradations 	 Proactively discovers issues to quickly fix problems before they affect end users Eases validation of network readiness prior to new video endpoint deployments
Executive summaries	 Summary of business-affecting metrics (utilization, problem areas) At-a-glance status of health and utilization of all system resources Daily/weekly/monthly views Exportable to CSV files 	 Facilitates optimal resource allocation by displaying trends in room and endpoint model utilization Helps ensure higher system uptime through instant visibility of any system component degradation
Simplified out-of-the box reports	 Comprehensive session and utilization data Statistical and diagnostic information, down to media flow level All reports exportable to CSV files, facilitating custom report creation 	 Increases ROI by providing endpoint-specific utilization data Helps identify utilization and problem trends through comprehensive endpoint and session reports
Centralized inventory of video infrastructure	 Discovery and inventory of all deployed endpoints and service infrastructure devices Custom and out-of-the-box grouping of inventory objects for use in monitoring and reporting Centralized database contains endpoint peripheral information (software and firmware versions, serial and model numbers) 	 Provides fast and easy access to comprehensive inventory details Reduces operations resources needed to verify device upgrades quickly and accurately

Feature	Function	Benefit
	 Complete device information exportable to CSV file 	

Service and Network Infrastructure Device Support Requirements

Table 2 lists support requirements for service and network infrastructure.

Table 2.	Service and Network Infrastructure Device Support Requirements

	Device Type	Devices	Software Version
Service infrastructure	Cisco TelePresence [®] System endpoints	TX9000 TX9200 CTS 500 Series CTS 1000 CTS 1100 CTS 1300 Series CTS 3000 Series CTS 3200 Series	1.7 or later
	Cisco Telepresence System EX/ Profile/Integrator C/QuickSet series endpoints	E20 EX60 EX90 C20 QuickSet SX20 C40 Series C60 Series C90 Series Profile 42 Profile Dual 52 and Profile 52 Profile Dual 65 and Profile 65 MXP 150 MXP 150 MXP 1500 MXP 1700 MXP 3000 MXP 6000	TC 4.1 or later
	Cisco Personal endpoints	Cisco CIUS 89xx/99xx IP Phones Jabber Video (formerly Movi)	9.2 or later 4.2
	Third-party endpoints	Polycom HDX 6000, 7000, 8000, 9000 Polycom VSX 5000, 7000, 8000	HDX 3.0
	Call processors	Cisco Unified Communications Manager Cisco Video Communication Server (VCS)	System version: 8.5 or later System version: x6.0 or later
	Application managers	Cisco TelePresence Manager Cisco TelePresence Management Suite (TMS)	1.7 or later 13.1 or later
	Conferencing devices	Cisco TelePresence Multipoint Switch Cisco TelePresence Server MCU 4500 MCU 4200 MSE 8510 MSE 8710	1.7 or later 2.1 or later 4.1 or later 4.1 or later 4.1 or later 2.1 or later

	Device Type	Devices	Software Version
Network infrastructure	Routers	1800, 2800, 3800 1900, 2900, 3900 ASR 1000 7200, 7400, 7600	ISRG1 Cisco IOS [®] Software 15.1(3)T or later ISRG2 Cisco IOS Software 15.1(3)T, 15.1(4)M, 15.2(1)T, and 15.2(2)T Please see http://www.cisco.com/en/US/prod/collater al/routers/ps10536/data_sheet_c78- 612429.html
	Switches	Catalyst [®] 2000 Catalyst 3000 Catalyst 4000 Catalyst 6000	Cisco IOS Software 12.2 or later Please see http://www.cisco.com/en/US/prod/collater al/routers/ps10536/data_sheet_c78- 612429.html

System Requirements

Cisco Prime Collaboration Manager 1.2 is available as a virtual appliance. A single downloadable open virtual appliance (OVA) image, which contains the Collaboration Manager virtual machine (VM), is provided for installation onto a VMware server with a virtual machine environment matching or exceeding the virtual machine template described below.

A virtual machine template defines the configuration of the virtual machine that includes CPU, memory, disk, and network resources. The configuration of a Collaboration Manager virtual machine must match or exceed the supported virtual machine template defined in Table 3.

Table 3. Virtual Machine Templates

VM Template	vCPU	vMemory	vDisk	vNIC
Up to 1000 endpoints	4	8 GB	90 GB	1 GB NIC
More than 1000 endpoints	4	16 GB	90 GB	1 GB NIC

Table 4 outlines the minimum system requirements for the VMware server onto which the Collaboration Manager OVA image will be installed.

Table 4. System Requirements: Server

Description	Specifications
Hardware	All the hardware components such as servers, CPU, storage, and Storage Area Network (SAN) models should be compatible with the <u>VMware comprehensive compatibility guides</u> posted at <u>http://www.vmware.com</u> . Cisco Unified Computing System [™] (Cisco UCS [™]) is recommended, but other servers can also be used.
Software (hypervisor)	VMware ESXi 4.1 or 5.0

Table 5 outlines the minimum system requirements for client systems.

Table 5. System Requirements: Client

Description	Specifications
Browser	Mozilla Firefox 6 to 11
	Internet Explorer 8.0, 9.0
Flash Plug-in	Adobe Flash Player 10x
Resolution	1024 x 768 minimum

Licensing and Ordering Information

Cisco Prime Collaboration Manager licensing is based on the scale of Cisco Video deployment and allows customers to add individual device type licenses as they grow their video deployment. For specific details, contact your local Cisco account representative.

Table 6 presents the specifications for each license type based on the variables described below.

List of Highend Multi-codec Endpoints	List of Highend Single-codec Endpoints	List of Midrange Endpoints	List of Mass Endpoints
ciscoTX9200	ciscoCTS1300	ciscoMX300	ciscoE20
ciscoCTS3200	ciscoCTS1400	ciscoC40	PHONE
ciscoCTS3010	ciscoCTS1100	ciscoC20	POLYCOM
ciscoCTS3210	ciscoProfile42-C60	ciscoEX90	ciscoCius
ciscoTX9000	ciscoProfile52	ciscoMX200	MOVI
ciscoCTS3000	ciscoProfile52-6000MXP	ciscoC60	
	ciscoProfile52-Dual	ciscoMXP1500	
	ciscoCTS1000	ciscoMXP6000	
	ciscoProfile65-Dual	ciscoC90	
	ciscoProfile42-C20	ciscoCTS500	
	ciscoProfile65	ciscoMXP3000	
		ciscoEX60	
		ciscoMXP1700	
		ciscoMXP150	
		ciscoMXP1000	
		ciscoSX20	

 Table 6.
 Endpoint Device Categories

Cisco Prime Collaboration Manager 1.2 is available for purchase through regular Cisco sales and distribution channels worldwide. To download software, visit the <u>Cisco Software Center</u>. Table 7 presents ordering information. To order the software license, visit the <u>Cisco Ordering Homepage</u>. The license will be available by eDelivery only.

Table 7.	Ordering	Information
----------	----------	-------------

Product Number	Description
R-PC-1.2-BASE-K9=	Cisco Prime Collaboration Manager 1.2 Software
L-CM-A-DEVICE	Collaboration Manager Device Licenses Note 1
L-PC-A-500-MA-LIC	500 mass endpoint tier license
L-PC-A-1K-MA-LIC	1000 mass endpoint tier license
L-PC-A-2K-MA-LIC	2000 mass endpoint tier license
L-PC-A-5K-MA-LIC	5000 mass endpoint tier license
L-PC-A-10K-MA-LIC	10,000 mass endpoint tier license
L-PC-A-50-MID-LIC	50 midrange endpoint tier license
L-PC-A-100-MD-LIC	100 midrange endpoint tier license
L-PC-A-200-MD-LIC	200 midrange endpoint tier license
L-PC-A-500-MD-LIC	500 midrange endpoint tier license

Product Number	Description
L-PC-A-1K-MID-LIC	1000 midrange endpoint tier license
L-PC-A-10-HI-LIC	10 high end, endpoint single codec tier license
L-PC-A-20-HI-LIC	20 high end, endpoint single codec tier license
L-PC-A-50-HI-LIC	50 high end, endpoint single codec tier license
L-PC-A-100-HI-LIC	100 high end, endpoint single codec tier license
L-PC-A-200-HI-LIC	200 high end, endpoint single codec tier license
L-PC-A-1-MULT-LIC	1 high end, endpoint multicodec tier license
L-PC-A-10-MUL-LIC	10 high end, endpoint multicodec tier license

Note 1: The Device License Product Number is required to be configured when ordering to get the license (-LIC) options.

Services from Cisco and Our Partners

Organizations can realize the full business value of their technology investments with smart, personalized services from Cisco and our partners. Backed by deep networking expertise and a broad ecosystem of partners, Cisco Services enable organizations to successfully plan, build, and run their network as a powerful business platform. Whether you are looking to quickly seize new opportunities to meet rising customer expectations, improve operational efficiency to lower costs, mitigate risk, or accelerate growth, Cisco has a service that can help you.

Warranty Coverage and Technical Service Options

Cisco Prime Collaboration Manager comes with the Cisco 90-day software warranty. Purchasing an application support service provides benefits not available with warranty including access to maintenance and minor updates, online resources, and Technical Assistance Center (TAC) support services. Table 8 shows the technical services available for Collaboration Manager 1.2.

For more information about Cisco warranties, go to http://www.cisco.com/go/warranty.

For information about Cisco Technical Services, go to http://www.cisco.com/go/ts.

Table 8. Cisco Technical Services for Collaboration Manager

Technical Services

Cisco Software Application Support (SAS)

- Application software maintenance and minor updates
- Around-the-clock, global access to Cisco TAC engineers with specialized application software expertise
- Unrestricted access to the extensive Cisco.com resources, communities, and tools

For More Information

For more information about Cisco Prime Collaboration Manager, visit <u>http://www.cisco.com/go/cpcm</u>, contact your local account representative, or send an email to the product marketing group at <u>ask-collaboration-</u> <u>manager@cisco.com</u>.



Americas Headquarters Cisco Systems, Inc. San Jose, CA Asia Pacific Headquarters Cisco Systems (USA) Pte. Ltd. Singapore Europe Headquarters Cisco Systems International BV Amsterdam, The Netherlands

Cisco has more than 200 offices worldwide. Addresses, phone numbers, and fax numbers are listed on the Cisco Website at www.cisco.com/go/offices.

Cisco and the Cisco logo are trademarks or registered trademarks of Cisco and/or its affiliates in the U.S. and other countries. To view a list of Cisco trademarks, go to this URL: www.cisco.com/go/trademarks. Third party trademarks mentioned are the property of their respective owners. The use of the word partner does not imply a partnership relationship between Cisco and any other company. (1110R)

Printed in USA

C78-708410-00 05/12