ılıılı cısco

Cisco Small Business 500 Series Wireless Access Points

High-Performance, Easy-to-Deploy, Secure Business-Class Wireless-N Connectivity

Highlights

- Provides cost-effective selectable or concurrent dual-radio Wireless-N connectivity for high capacity and additional users
- Gigabit Ethernet LAN interfaces with PoE enable flexible installation
- SmartSignal Antenna technology optimizes wireless coverage and reception
- · Captive portal enables highly secure guest access with customized roles and rights
- Single Point Setup requires no controller, for easy cost-effective deployment of multiple access points
- · Works right out of the box with easy installation and simple web-based configuration and wizard

Product Overview

In today's dynamic business environment, employees are becoming more mobile and collaborative than ever. To stay productive, they need dependable, business-class access to network applications throughout the office. The Cisco Small Business 500 Series Wireless Access Points provide a simple, cost-effective way to extend secure, high-performance mobile networking to your employees and guests, so they can stay connected anywhere in the office. This flexible solution lets you connect dozens of employees, and can scale to accommodate additional users and changing business needs.

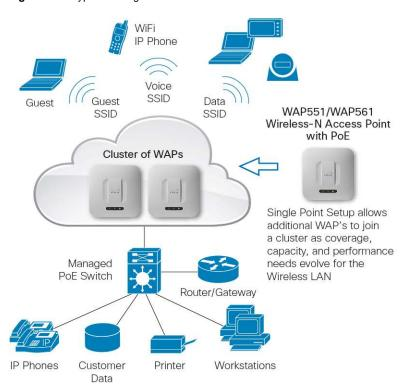
The Cisco 500 Series access points use selectable or concurrent dual-band radios for improved coverage and user capacity. Gigabit Ethernet LAN interfaces with Power over Ethernet (PoE) support flexible installation and reduce cabling and wiring costs. Intelligent quality-of-service (QoS) features let you prioritize bandwidth-sensitive traffic for voice over IP (VoIP) and video applications. SmartSignal Antenna technology enables you to extend the reach of your wireless network by optimizing coverage, reception, and performance.

To provide secure guest access to visitors and other users, the Cisco 500 Series access points support a captive portal with multiple authentication options and the ability to configure rights, roles, and bandwidth. A customized guest login page lets you present a welcome message and access details, and reinforces your brand with company logos.

The Cisco 500 Series access points are easy to set up and use, with intuitive wizard-based configuration to get you up and running in minutes. An attractive design with flexible mounting options enables the access points to smoothly blend into any small business environment.

To enhance reliability and safeguard sensitive business information, the Cisco 500 Series access points support both Wi-Fi Protected Access (WPA) Personal and Enterprise, encoding all your wireless transmissions with powerful encryption. In addition, 802.1X RADIUS authentication helps keep unauthorized users out. Designed to scale smoothly as your organization grows, the access points feature controllerless Single Point Setup that simplifies the deployment of multiple access points without additional hardware. With the Cisco 500 Series access points, you can extend business-class wireless networking to employees and guests anywhere in the office, with the flexibility to meet new business needs for years to come.

Figure 1 shows a typical Wireless Access Point configuration.



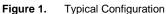
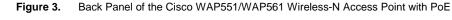


Figure 2. Front Panel of the Cisco WAP551/WAP561 Wireless-N Access Point with PoE







Features

- Selectable or concurrent dual-band radios support up to 450 Mbps per radio to maximize capacity and coverage.
- Single Point Setup, a controllerless technology, simplifies the deployment and management of multiple access points without requiring additional hardware.
- The Gigabit Ethernet LAN interface enables a high-speed uplink to the wired network.
- Robust security, including WPA2, 802.1X with RADIUS secure authentication, and rogue access point detection, helps protect sensitive business information.
- Captive portal support enables highly secure, customized guest access with multiple rights and roles.
- SmartSignal Antenna increases the wireless coverage area by automatically optimizing the antenna pattern.
- Simple installation and intuitive web-based configuration and wizard enable fast, simple deployment and setup in minutes.
- Support for PoE enables easy installation without expensive additional wiring.
- Sleek design with 5 internal antennas on the WAP551 and 10 antennas on the WAP561, with a versatile mounting kit that enables installation on a ceiling or wall.
- Intelligent QoS prioritizes network traffic to help keep critical network applications running at top performance.
- Power-saving sleep mode and port control features help maximize energy efficiency.
- Workgroup Bridge mode lets you expand your network by wirelessly connecting to a second Ethernet network.
- Support for IPv6 lets you deploy future networking applications and operating systems without costly upgrades.
- Limited lifetime hardware warranty provides peace of mind.

Specifications

Table 1 lists the specifications, package contents, and minimum requirements for the Cisco 500 Series access points.

 Table 1.
 Specifications for the Cisco 500 Small Business 500 Series Wireless Access Points

Specifications	Description		
Standards	IEEE 802.11n, 802.11g, 802.11b, 802.3af, 802.3u, 802.1X (security authentication), 802.1Q (VLAN), 802.1D (Spanning Tree), 802.11i (WPA2 security), 802.11e (wireless QoS), IPv4 (RFC 791), IPv6 (RFC 2460)		
Ports	LAN Gigabit Ethernet auto sensing		
Cabling type	Category 5e or better		
Antennas	Internal antennas optimized for installation on a wall or ceiling		
LED indicators	Power, WLAN, LAN		
Operating system	Linux		
Physical Interfaces			
Ports	10/100/1000 Ethernet, with support for 802.3af PoE		
Buttons	Reset button		
Lock slot	Slot for Kensington lock		
LEDs	Power, Wireless, Ethernet		
Physical Specifications			
Physical dimensions (W x D x H)	9.05 x 9.05 x .98 in. (230 x 230 x 25 mm)		
Weight	WAP561: 1.51 lb or 685 g; WAP551: 1.41 lb or 640g		
Network Capabilities			
VLAN support	Yes		
Number of VLANs	1 management VLAN plus 16 VLANs for SSIDs		
802.1X supplicant	Yes		
SSID-to-VLAN mapping	Yes		
Auto channel selection	Yes		
Spanning tree	Yes		
Load balancing	Yes		
IPv6	Yes IPv6 host support IPv6 RADIUS, syslog, Network Time Protocol (NTP), etc. 		
Layer 2	802.1Q-based VLANS, 16 active VLANS plus 1 management VLAN		
Security			
WPA/WPA2	Yes, including Enterprise authentication		
Access control	Yes, management access control list (ACL) plus MAC ACL		
Secure management	HTTPS		
Wi-Fi Protected Setup (WPS)	Yes (soft WPS, no hardware push button)		
SSID broadcast	Yes		
Rogue access point detection	Yes		
Mounting and Physical Security	Mounting and Physical Security		
Multiple mounting options	Mounting bracket included for easy ceiling or wall mounting		
Physical security lock	Kensington lock slot		
Quality of Service			
Quality of service (QoS)	Wi-Fi Multimedia and Traffic Specification (WMM TSPEC)		

Specifications	Description				
Performance					
Wireless throughput	Up to 450 Mbps data rate (real-world throughput will vary)				
Recommended user support	Up to 64 connective users, 30 active users per radio				
Multiple-Access Point Manageme					
Single Point Setup	Yes				
Number of access points per cluster	16				
Active clients per cluster	480				
Configuration					
Web user interface	Built-in web user interface for easy browser-based conf	iguration (HTTP/HTTPS)			
Management					
Management protocols	Web browser, Simple Network Management Protocol (SNMP) v3, Bonjour				
Remote management	Yes				
Event logging	Local, remote syslog, email alerts				
Network diagnostics	Logging and packet capture				
Web firmware upgrade	Firmware upgradable through web browser, imported/e	xported configuration file			
Dynamic Host Configuration Protocol (DHCP)	DHCP client				
IPv6 host	Yes	Yes			
HTTP redirect	Yes				
Wireless					
Frequency	WAP551: Selectable radio band (2.4 or 5 GHz) WAP56	1: Dual concurrent radios (2.4 and 5 GHz)			
Radio and modulation type	Single radio (WAP551) or dual radio (WAP561), orthog	onal frequency division multiplexing (OFDM)			
WLAN	802.11b/g/n 3x3 multiple-input multiple-output (MIMO) with 3 spatial streams 20 and 40 MHz channels PHY data rate up to 450 Mbps 802.11 dynamic frequency selection (DSF), EU version only				
Data rates supported	 802.11a/b/g: 54, 48, 36, 24, 18, 12, 9, 6, 11, 5.5, 2, and 1 Mbps 802.11n: 20-MHz bandwidth: MCS 0-15 for supported data rates 40-MHz bandwidth: MCS 0-15 for supported data rates 				
Frequency band and operating channels	802.11b 2412 2437 2462 802.11g 2412 2437 2462 802.11n 20 MHz (2.4 GHz band) 2412 2437 2462 802.11n 40 MHz (2.4 GHz band) 2422 2437 2452	802.11a 5180 5320 5500 5700 802.11n 20 MHz (5 GHz band) 5180 5320 5500 5700 5825 802.11n 40 MHz (5 GHz band) 5190 5510 55795			

Specifications	Description
Nonoverlapping channels	2.4 GHz • 802.11b/g • 20 MHz: 3 • 802.11n • 20 MHz: 3 5 GHz • 802.11a • 20 MHz: 24 • 802.11n • 20 MHz: 24 • 40 MHz: 11
Wireless isolation	Wireless isolation between clients
External antennas	None
Internal antennas	5 internal dipole antennas for the WAP551 and 10 antennas for the WAP561
Antenna gain in dBi	5 dBi each antenna
Receiver sensitivity	2.4 GHz • 802.11b/g • 1 Mbps: -91 dBm • 11 Mbps: -85 dBm • 6 Mbps: -69 dBm • 54 Mbps: -69 dBm • 802.11n/20 MHz • MCS1: -86 dBm • MCS15: -66 dBm • MCS15: -66 dBm • MCS15: -66 dBm • MCS1: -65 dB 5 GHz • 802.11a • 6 Mbps: -67 dBm • 54 Mbps: -67 dBm • 802.11n/20 MHz • MCS1: -68 dBm • MCS1: -64 dBm • MCS1: -62 dBm • MCS1: -62 dBm
Wireless distribution system (WDS)	Yes
Fast roaming	Yes
Multiple SSIDs	WAP551: 16 WAP561: 16 x 2
Wireless VLAN map	Yes
WLAN security	Yes
Wi-Fi Multimedia (WMM)	Yes, with unscheduled automatic power save

Specifications	Description
Operating Modes	
Access point	Access Point mode, WDS Bridging, Workgroup Bridge mode
Environmental	
Power options	IEEE 802.3af Ethernet switch Cisco SB-PWR-INJ-xx POE power: Peak power: • WAP551: 7.872W • WAP561: 1.712W
Compliance	Safety: • UL 60950-1 • CAN/CSA-C22.2 No. 60950-1 • IEC 60950-1 • EN 60950-1 Radio approvals: • FCC Part 15.247, 15.407 • RSS-210 (Canada) • EN 300.328, EN 301.893 (Europe) • AS/NZS 4268.2003 (Australia and New Zealand) EMI and susceptibility (Class B): • FCC Part 15.107 and 15.109 • ICES-003 (Canada) • EN 301.489-1 and -17 (Europe)
Operating temperature	0°to 40℃ (32°to 104뚜)
Storage temperature	–20°to 70℃ (–4°to 158年)
Operating humidity	10% to 85% noncondensing
Storage humidity	5% to 90% noncondensing
System memory	64 MB RAM 32 MB flash
Package Contents	
 Cisco WAP551 or WAP56 Ceiling/wall mounting kit User guide on CD-ROM Quick-start guide Ethernet network cable 	61 Wireless-N access point
Minimum Requirements	
 Switch/router with PoE su 	n wireless adapter with TCP/IP protocol installed per PC pport or PoE injector Java-enabled web browser
Warranty	
Access point	Limited lifetime
	1 year warranty

Ordering Information

Table 2.

Part Number	Description
WAP551-A-K9	Cisco WAP551 Wireless-N Single Radio Selectable-Band Access Point with Single Point Setup (U.S., Canada, Mexico, Australia/New Zealand)
WAP561-A-K9	Cisco WAP561 Wireless-N Dual Radio Selectable-Band Access Point with Single Point Setup (U.S., Canada, Mexico, Australia/New Zealand)
WAP551-E-K9	Cisco WAP551 Wireless-N Single Radio Selectable-Band Access Point with Single Point Setup (Europe, the Middle East, and Africa)
WAP561-E-K9	Cisco WAP561 Wireless-N Dual Radio Selectable-Band Access Point with Single Point Setup (Europe, the Middle East, and Africa)

Cisco Limited Lifetime Warranty for Cisco Small Business Products

This Cisco Small Business product comes with a limited lifetime hardware warranty. Product warranty terms and other information applicable to Cisco products are available at www.cisco.com/go/warranty.

Cisco Small Business Support Service

This optional service offers affordable, 3-year peace-of-mind coverage. This subscription-based, device-level service helps you protect your investment and derive maximum value from Cisco Small Business products. Delivered by Cisco and backed by your trusted partner, this comprehensive service includes software updates, extended access to the Cisco Small Business Support Center, and expedited hardware replacement, should it be required.

For More Information

For more information on Cisco Small Business products and solutions, visit <u>www.cisco.com/smallbusiness</u> or <u>www.cisco.com/go/wap500</u>.



Americas Headquarters Cisco Systems, Inc. San Jose, CA Asia Pacific Headquarters Cisco Systems (USA) Pte. Ltd. Singapore Europe Headquarters Cisco Systems International BV Amsterdam, The Netherlands

Cisco has more than 200 offices worldwide. Addresses, phone numbers, and fax numbers are listed on the Cisco Website at www.cisco.com/go/offices.

Cisco and the Cisco logo are trademarks or registered trademarks of Cisco and/or its affiliates in the U.S. and other countries. To view a list of Cisco trademarks, go to this URL: www.cisco.com/go/trademarks. Third party trademarks mentioned are the property of their respective owners. The use of the word partner does not imply a partnership relationship between Cisco and any other company. (1110R)

Printed in USA